RACF SURVEY

Survey 128 May 2022

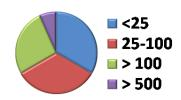
Are any users currently assigned the UAUDIT attribute in your production RACF systems?

	Responses	Count	Percent %
Yes		15	83.3%
No		3	16.7%
	Total	18	100%



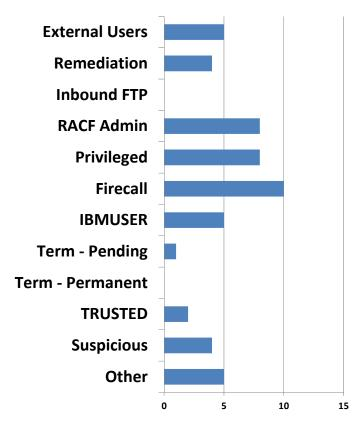
Approximately how many users currently have UAUDIT?

Responses	Count	Percent %
Less than 25	5	33.3%
25-100	5	33.3%
Over 100	4	26.7%
Over 500	1	6.7%
Total	15	100%



What types of users have been assigned UAUDIT?

Responses	Count	Percent %
External organization users (e.g., Contractors/Vendors)	5	33.3%
Users whose access is undergoing remediation	4	26.7%
Inbound file transfer IDs	0	0%
RACF Administrators	8	53.3%
"Privileged" users	8	53.3%
Firecall IDs	10	66.7%
IBMUSER	5	33.3%
IDs for terminated users - pending deletion	1	6.7%
IDs for terminated users - permanently retained	0	0%
TRUSTED Started Task IDs	2	13.3%
Users whose activities are suspicious	4	26.7%
Other: External FTP userids. Some STC, some users to see what they do, STC and other users to restrict access Disaster Recovery userid User in WL & BL (sorry, user in Access Allowed List and user in Access Denied List)	5	33.3%
Troubleshooting purposes	45	
Responses	15	



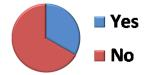
RSH CONSULTING, INC.

RACF SURVEY

Survey 128 May 2022

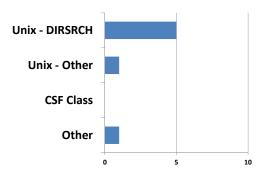
Have you ever had to remove UAUDIT due to excessive SMF records being generated?

	Responses	Count	Percent %
Yes		6	33.3%
No		12	66.7%
	Total	18	100%



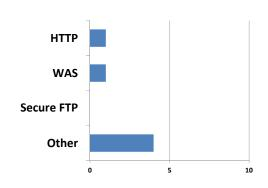
What excessive access prompted you to remove UAUDIT?

Responses	Count	Percent %
Unix File System access - specifically DIRSRCH events	5	83.3%
Unix File System access - other than DIRSRCH	1	16.7%
CSFSERV and CSFKEYS access	0	0%
Other: • Some non human users	1	16.7%
Responses	6	



What types of IDs did you have to remove UAUDIT from?

Responses	Count	Percent %
HTTP servers	1	16.7%
Webserver Application Servers (WAS)	1	16.7%
Secure FTP servers	0	0%
Other: SYSPROG ID used to generate reports Pentester Users executing IRRHFSU External sysprogs	4	66.7%
Responses	6	



Did the excessive logging result in an SMF buffer overflow?

Responses	Count	Percent %
Yes	1	16.7%
Nearly so	3	50.0%
No	2	33.3%
Total	6	100%

